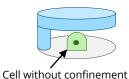
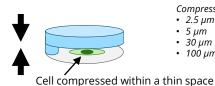
# AgarSqueezer – a cell confiner

Confine your cells under agarose nanopillars to study cell behaviour



AgarSqueezer is a device designed to study cell response to short and long-term mechanical confinement within a physiological rigidity range.





Compression height:

- 2.5 μm
- 5 µm
- 30 µm
- 100 µm

### **Key features**

- 1. Instant & homogeneous cell confinement.
- 2. Physiological rigidity.

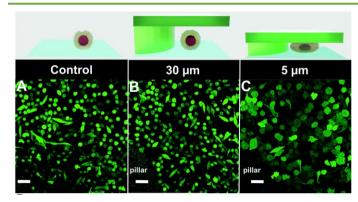
The mechanical properties of agarose can reproduce stiffness of the in vivo microenvironment (1-150 kPa).

3. Long-term confinement.

The porous nature of agarose facilitates nutrient and oxygen diffusion, allowing for long-term cell culture and monitoring in confined conditions (several days).

- 4. Fully compatible with in situ and ex situ **analyses.** The system is compatible with real-time dynamic imaging and all immunostaining steps can be performed in situ. Alternatively, cells can be easily collected for standard molecular biology or functional assays.
- 5. Highly flexible. Tunable pillar height, matrix stiffness & composition and possibility to coat with ECM proteins.

### Results from users



## Compression of immature TF1-GFP hematopoietic


Quantification of cell morphology under confinement. (A–C): Morphology of immature TF1-GFP hematopoietic cells for control (A) and for 30  $\mu$ m and 5  $\mu$ m (B and C, respectively). Scale bar = 20


From A. Prunet et al. Lab on Chip, 2020.


#### Arabidopsis root cells confined in Agarsqueezer

Arabidopsis thaliana Col-0 root cells stained with Calcofluor (cell wall) and imaged with a confocal microscope either in a traditional liquid culture (left), or after 24h of confinement under the 30µm (middle) or 5µm (right) pillars.

Image credits: Léa Bogdziewiez - UPSC - SLU Sveriges lantbruksuniversitet, Sweden







5µm pillars

#### Original publication:

A. Prunet et al., A new agarose-based microsystem to investigate cell response to prolonged confinement, Lab on a Chip. 20:4016-4030 (2020)

